4200 Series



Applications

The 4200 Series brings to the industry a proven design for use on construction equipment, forestry equipment agricultural machinery, and oil tools.

Note: Protective dust plugs and caps play a crucial role in the life of a quick coupling and no purchase of a hydraulic quick coupling is complete without the selection of an appropriate dust plug and cap. See pages noted in Table of Contents for dust plugs and caps for the Parker full line of hydraulic couplings.

Special Order Information

Standard seal material is Nitrile. For other seal options see Table of Contents. See Ordering Information at end of Section B and Fluid Compatibility Chart at end of this catalog for assistance in making seal selection.

Note: The part numbers for the 4200 Series Poppet Valve design are designated with a -P. For example 4250-4P.

Features

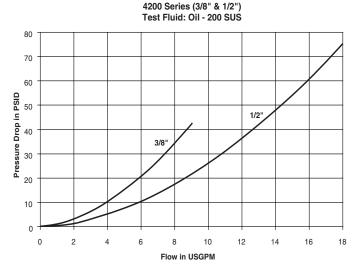
Parker 4200 Series couplings feature:

- Double acting sleeve for one handed push-to-connect operation when coupler is clamp or bulkhead mounted.
- Poppet valves available to prevent uncoupled leakage.
- Ball valves available for rugged dependability in heavy-duty hydraulic applications, within rated working pressures.
- · Critical parts are induction hardened for durability.
- Dependable ball-locking mechanism holds the mating halves together.
- Couplers and nipple are precision machined from solid bar stock.
- For applications with residual trapped pressure use connect-under-pressure nipples designated by the -DC option.

Specifications

Body Size (in.)	3/8	1/2	
Rated Pressure (PSI)	3000	3000	
Rated Flow (GPM)	6	12	
Temperature Range (std seals)	-40° to +250°F		

Performance



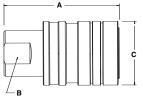


4200 Series

Couplers

Female Thread





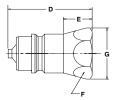
Body	Part	Thread	Thread	Dimensions (in.)			
Size (in.)	No. Steel*	Size NPTF	Size ORB	Overall Length	Wrench Flats	Largest Diameter	Wt. (LB.) P/Piece
				Α	В	С	
3/8	4250-3P	3/8-18	_	2.31	0.81	1.31	0.39
1/2	4250-4	1/2-14	_	2.68	0.94	1.50	0.55
1/2	4250-4P	1/2-14	_	2.68	0.94	1.50	0.55
1/2	4250-15	-	3/4-16	2.68	0.94	1.50	0.55
1/2	4250-15P	-	3/4-16	2.68	0.94	1.50	0.55

^{*} P in part number designates Poppet design

Nipples

Female Thread





Body	Part	Thread	Thread	Dimensions (in.)				
Size (in.)	No. Steel*	Size NPTF	Size ORB	Overall Length	Exposed Length**	Hex Size	Largest Diameter	Wt. (LB.) P/Piece
				D	Е	F	G	
3/8	4010-3P	3/8-18	-	1.60	0.80	0.94	1.08	0.16
1/2	8010-4	1/2-14	_	1.95	1.09	1.06	1.23	0.20
1/2	8010-4P	1/2-14	-	1.95	1.09	1.06	1.23	0.20
1/2	8010-15	_	3/4-16	2.06	1.20	1.06	1.23	0.20
1/2	8010-15P	-	3/4-16	2.06	1.20	1.06	1.23	0.20

^{*} P in part number designates Poppet design

Connect-Under-Pressure





Body Size (in.)	Part No. Steel*	Thread Size NPTF	Thread Size ORB	Thread Size BSPP		Dime Exposed Length**	ensions Hex Size		Wt. (LB.) P/Piece
					D	Е	F	G	
1/2	8010-4P-DC	1/2-14	_	_	1.81	1.09	1.06	1.16	0.20
1/2	8010-15P-DC	_	3/4-16	_	1.81	1.09	1.06	1.16	0.20

^{**} This dimension represents the portion that is exposed when the nipple is inserted into the mating Parker Coupler.

Replacement Parts - 4200 Series

Body Size (in.)	Part Number	Description	Material	
1/2	50001-211-0260	O-Rings	Nitrile	
3/8	50001-116-0260	O-Rings	Nitrile	



^{**} This dimension represents the portion that is exposed when the nipple is inserted into the mating Parker Coupler.